Status of Police District 011

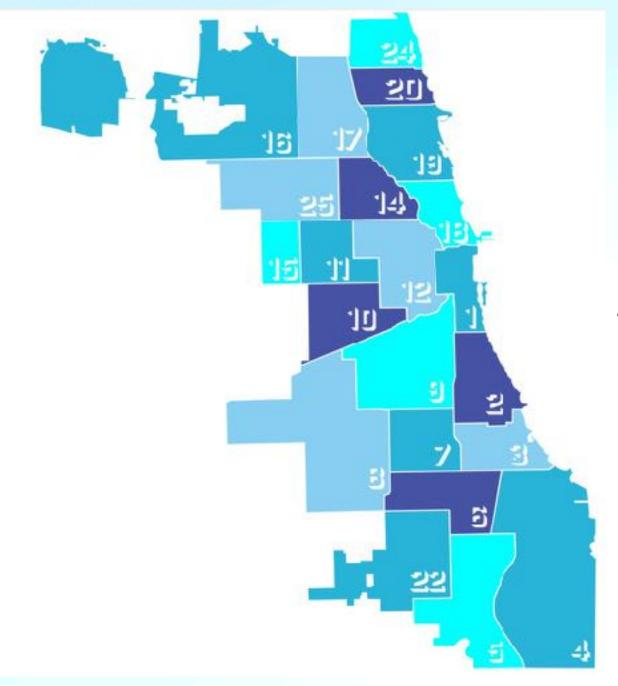
Police District Council 011

What are the Police District Councils?

The Police District Councils are a body created by the CCPSA Ordinance.

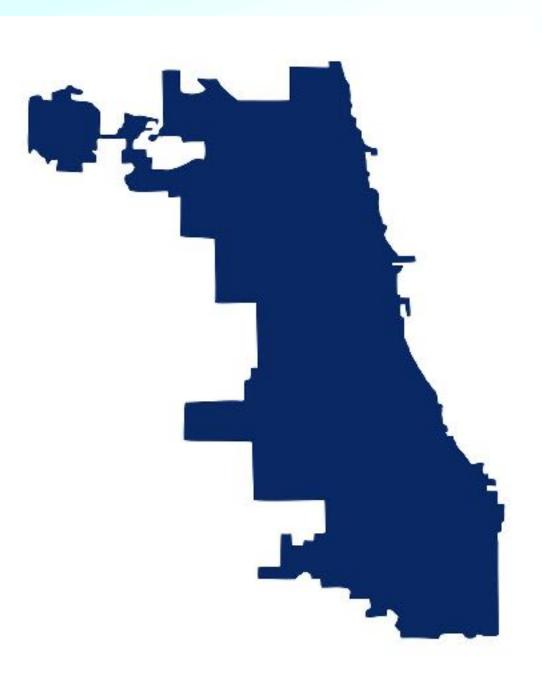
Community Commission for Public Safety & Accountability (CCPSA)

Municipal Code 2-80 (Passed in 2021) creates two deliberative bodies:



The Police District Councils

22-3 members councils, broken up by **Police District.**



The Community Commission

1-7 member commission that serves the entire city.

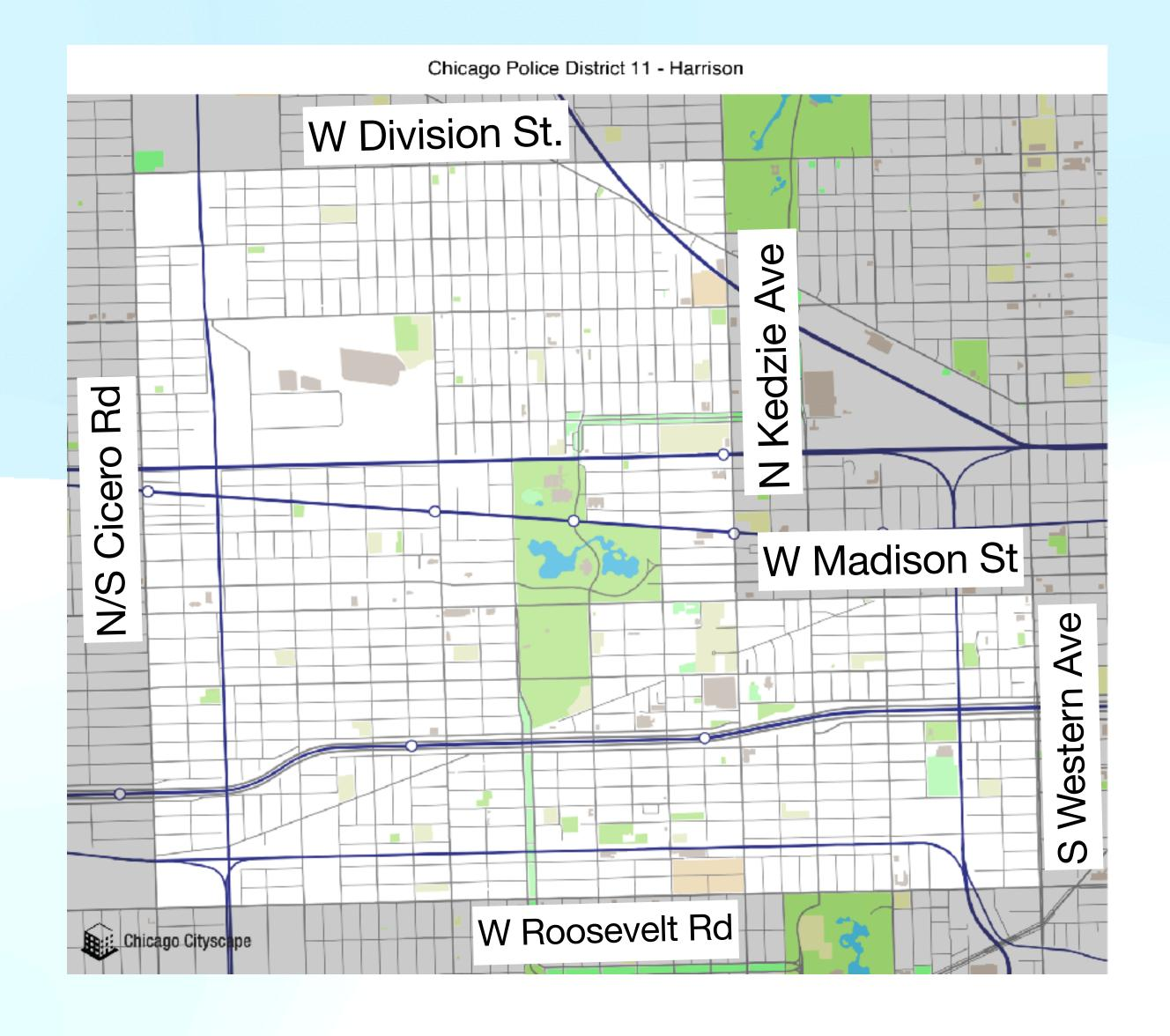
Purpose of the Police District Councils


- Establish and maintain local connections with the police.
- Assist in community based policing.
- Gather community input for the commission.
- Serve as a local forum for concerns about policing or police within the District.
- Give the commission independence and legitimacy.
- Select the 7 commissioners.
- Assist the commission in its duties.

Purpose of the Commission

- Work with the Chicago Police Department to enhance public safety.
- Strengthen the trust between the CPD and Chicago residents.
- Inform the Community on CPD policies.
- Center community opinion in CPD policies.
- Promote transparency.
- Assist in Compliance with the Consent Decree.
- Insure efficient use of resources in maintaining public safety.
- Exercise oversight over CPD, COPA, and the Police Board.

Police District Council 011





Commander Davina Ward

Recent Updates in Chicago

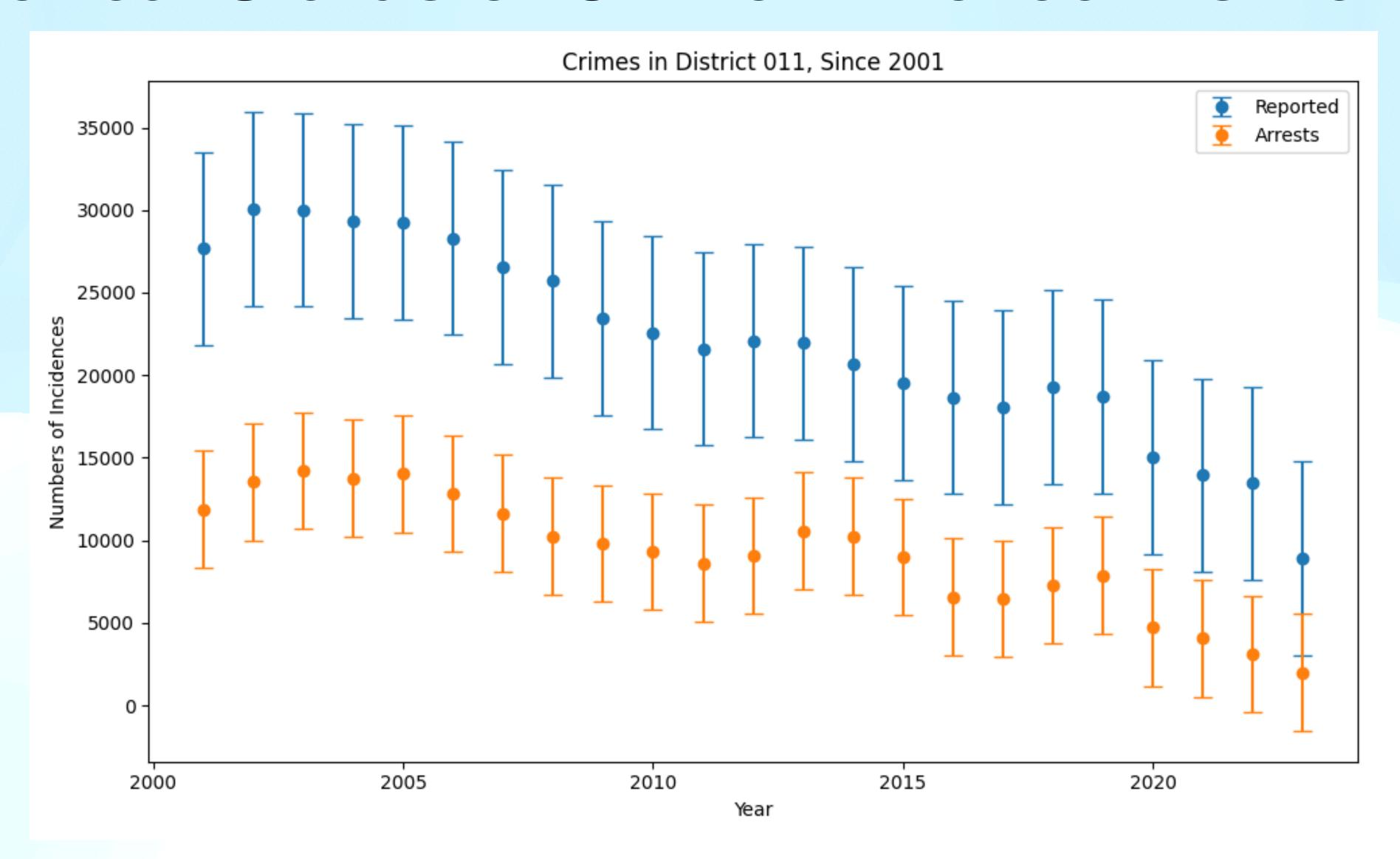
Chicago has chosen a new Police
 Superintendent with the input of the CCPSA!

Superintendent Larry B. Snelling

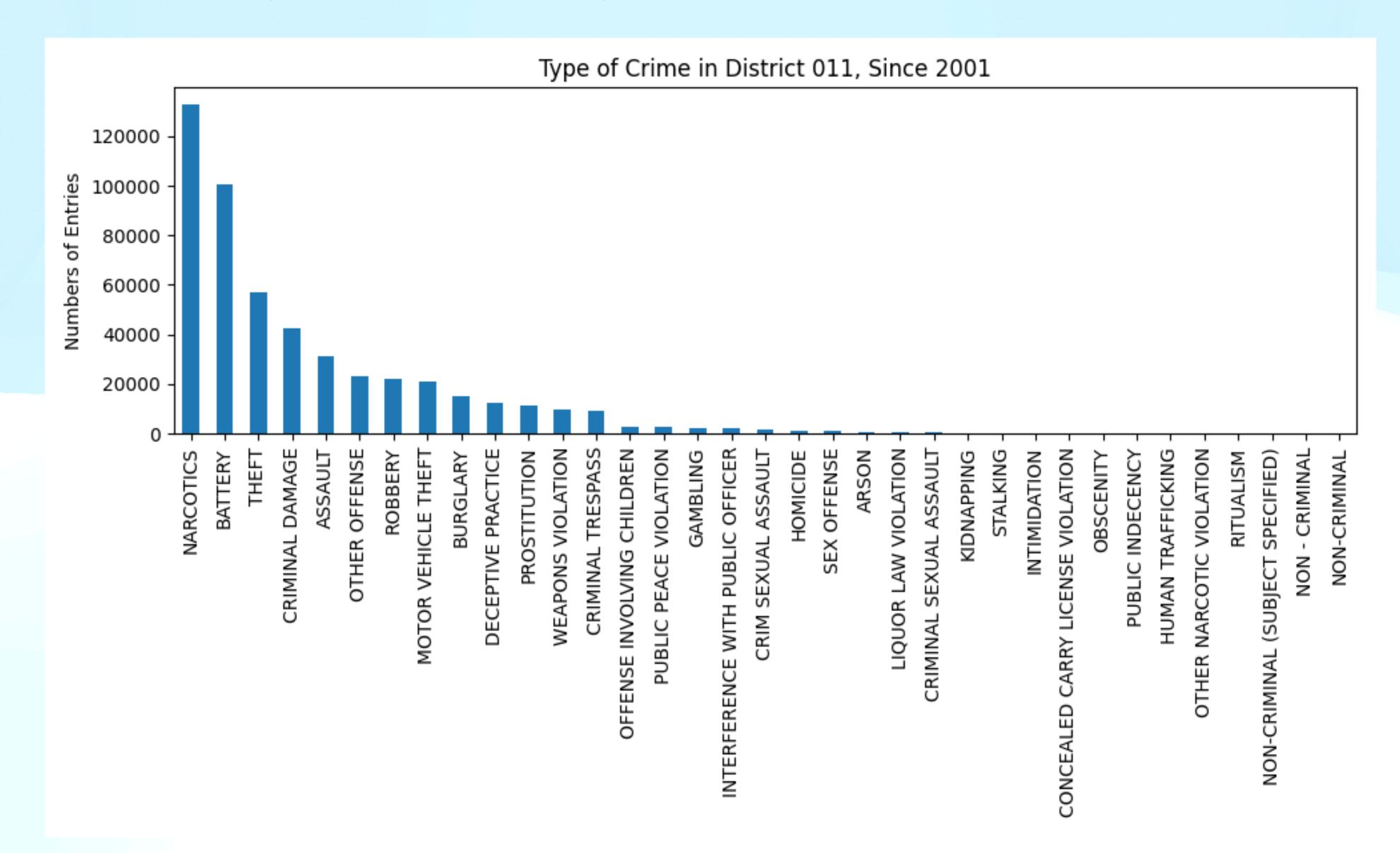
- This superintendent replaces interim superintendent Fred Waller.
- CCPSA accepted nominations and released a shortlist of 6 in late June.
- CCPSA submitted a shortlist of 3 to Mayor Johnson in July.



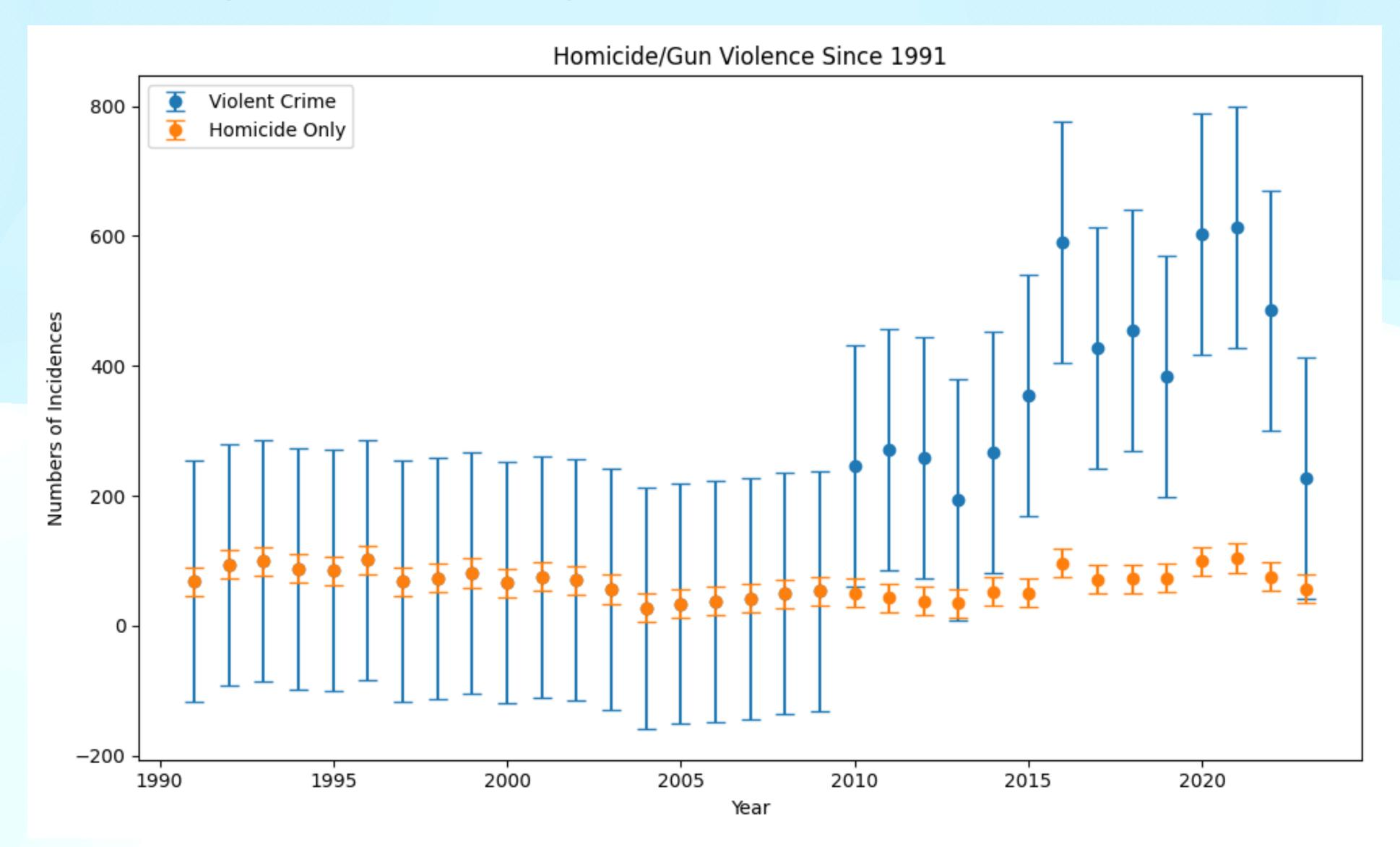
Historical Status of Crime in Police District 011



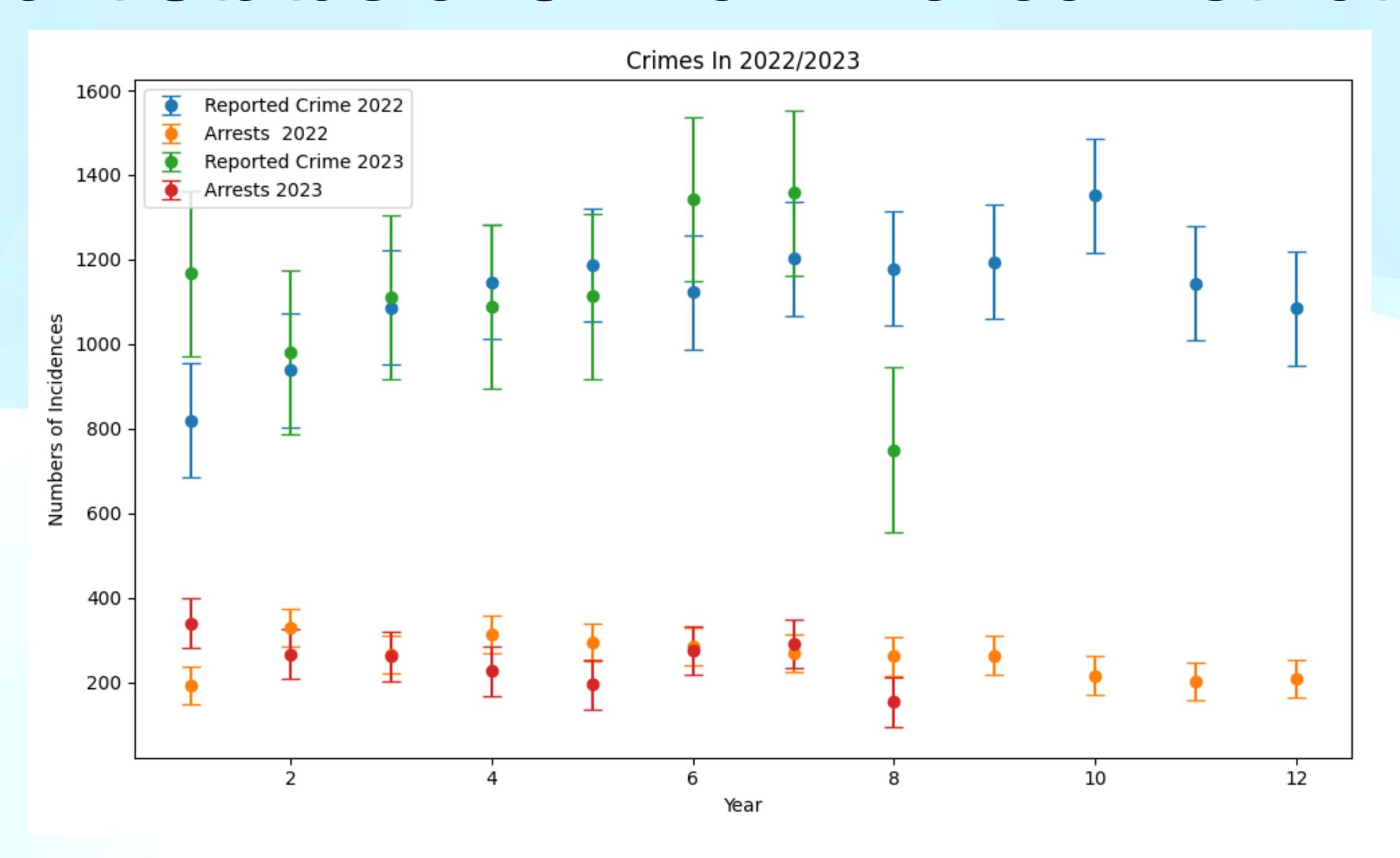
Historical Status of Crime in Police District 011



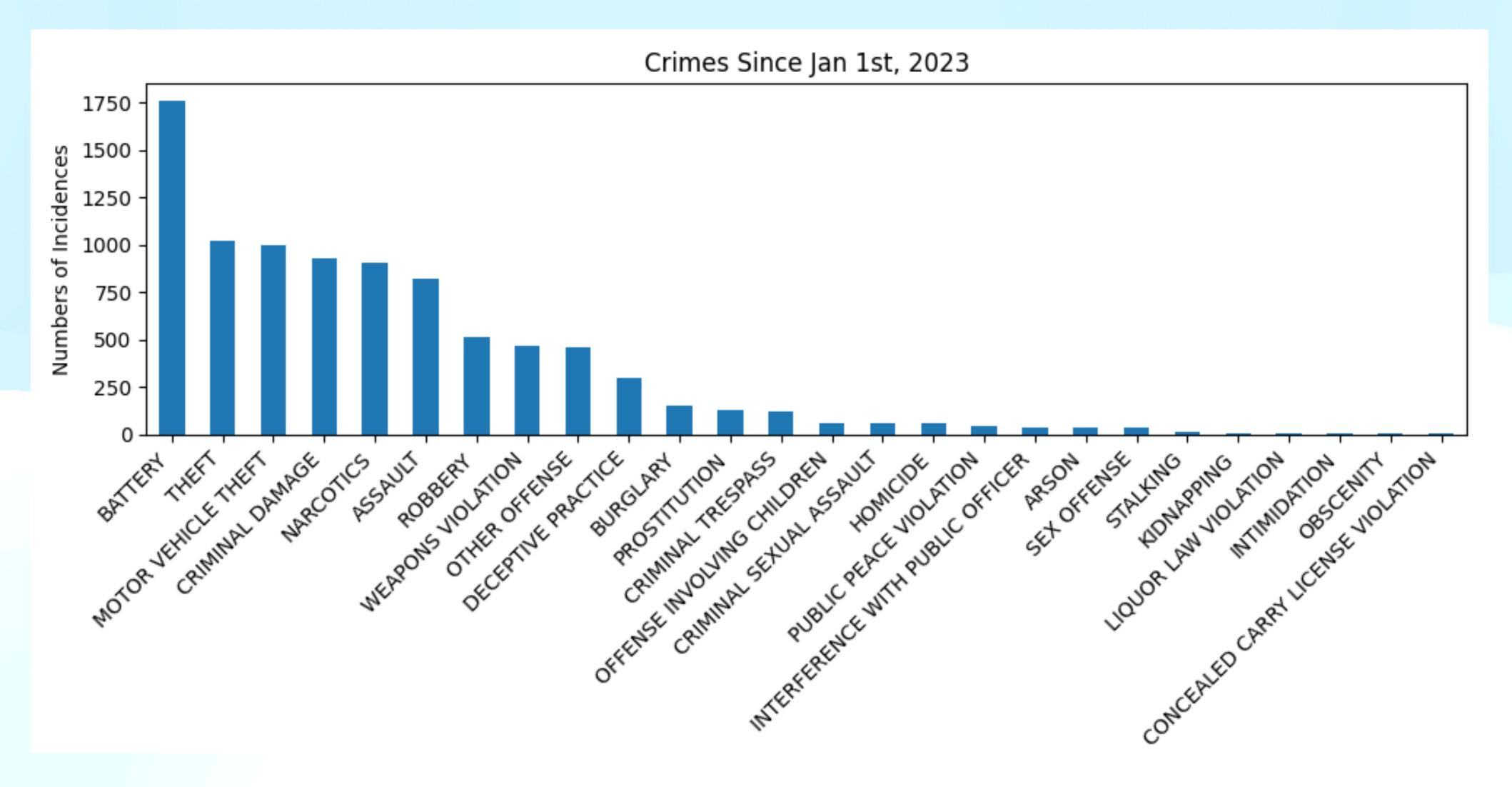
Historical Status of Crime in Police District 011



Recent Status of Crime in Police District 011



Recent Status of Crime in Police District 011



Recent Status of Crime in Police District 011



Cook County State's Attorney's Office (CCSAO) July 2023 Report Chicago Police District 11

All incidents for the below cases occurred within Chicago Police District 11. CCSAO data in this report does not include misdemeanor charges.

1. Adult Felony Review & Prosecution

a) Overall

In July 2023, the CCSAO reviewed and made a charging decision for 65 adult felony cases in Chicago Police District 11. 61 cases were approved resulting in a **94% approval rate**. Overall, the CCSAO prosecuted 120 cases, and 55 of those cases were filed by the CCSAO, not directly filed by law enforcement. Of these CCSAO-filed adult felony cases, 41 were convicted, a **75% conviction rate**. The overall cases, including law enforcement direct file cases, where the CCSAO is not making charging decisions, 57 were convicted, a **48% conviction rate**.

| Felony Review | | | Prosecution Overall | | | Prosecution of SAO Filed | | | |
|----------------------------|----------|-----------|---------------------|--------------|--------|--------------------------|------------|--------|-----------------|
| Area | Reviewed | Approved* | Approval Rate | Prosecuted** | Guilty | Conviction Rate | Prosecuted | Guilty | Conviction Rate |
| Chicago Police District 11 | 65 | 61 | 94% | 120 | 57 | 48% | 55 | 41 | 75% |
| Chicago | 1,004 | 858 | 85% | 951 | 577 | 61% | 728 | 524 | 72% |

b) Top Reviewed & Prosecuted Adult Felony Categories

Chicago Police District 11

| Ranking | Top Reviewed Category | Reviewed | Approved | App. Rate | Top Prosecuted Category | Prosecuted | Guilty | Conv. Rate |
|---------|---------------------------------------|----------|----------|--------------|--|------------|--------|---------------|
| 1 | Unlawful Use of Weapons | 42 | 42 | 100% | Narcotics | 66 | 17 | 26% |
| 2 | Homicide | 3 | 2 | 67% | Unlawful Use of Weapons | 38 | 27 | 71% |
| 3 | Burglary | 3 | 3 | 100% | Failure to Register as a Sex Offender | 3 | 2 | 67% |
| 4 | Possession of Stolen Motor Vehicle | 2 | 0 | 0% | Homicide | 3 | 3 | 100% |
| 5 | Sex Crimes | 2 | 2 | 100% | Aggravated Battery Police Officer | 3 | 3 | 100% |


Chicago

| Ranking | Top Reviewed Category | Reviewed | Approved | App. Rate | Top Prosecuted Category | Prosecuted | Guilty | Conv. Rate |
|---------|---------------------------------------|----------|----------|--------------|------------------------------------|------------|--------|---------------|
| 1 | Unlawful Use of Weapons | 498 | 450 | 90% | Unlawful Use of Weapons | 387 | 268 | 69% |
| 2 | Sex Crimes | 53 | 31 | 58% | Narcotics | 233 | 59 | 25% |
| 3 | Aggravated Battery Police Officer | 51 | 46 | 90% | Aggravated Battery Police Officer | 44 | 35 | 80% |
| 4 | Burglary | 45 | 43 | 96% | Possession of Stolen Motor Vehicle | 28 | 22 | 79% |
| 5 | Possession of Stolen Motor Vehicle | 44 | 33 | 75% | Sex Crimes | 24 | 20 | 83% |

c) Felony Review & Prosecution by Race

| | | Chic | ago Poli | ice District 11 | | | Chicago | | | | | |
|----------|----------|----------|--------------|-----------------|--------|---------------|----------|----------|--------------|------------|--------|---------------|
| Race | Reviewed | Approved | App. Rate | Prosecuted | Guilty | Conv. Rate | Reviewed | Approved | App. Rate | Prosecuted | Guilty | Conv. Rate |
| Black | 51 | 48 | 94% | 106 | 52 | 49% | 682 | 609 | 89% | 725 | 436 | 60% |
| White | 2 | 0 | 0% | 7 | 2 | 29% | 71 | 58 | 82% | 48 | 27 | 56% |
| Latinx | 8 | 8 | 100% | 6 | 3 | 50% | 150 | 133 | 89% | 140 | 97 | 69% |
| Asian | 0 | 0 | | 0 | 0 | | 6 | 5 | 83% | 7 | 3 | 43% |
| Biracial | 0 | 0 | | 1 | 0 | 0% | 7 | 6 | 86% | 11 | 8 | 73% |
| Other | 0 | 0 | | 0 | 0 | | 0 | 0 | | 0 | 0 | |
| Unknown | 9 | 9 | 100% | 0 | 0 | | 174 | 124 | 71% | 18 | 4 | 22% |
| | | | | | | | | | | | | |

Report generated with data through 08/17/2023. Please contact SAOData@cookcountyil.gov with questions about this data or anything else related to publicly available CCSAO data.



2. Adult Felony Diversion

a) Overall

In July 2023, the CCSAO referred 39 defendants in Chicago Police District 11 to a diversion program. 3 defendants graduated from their diversion program and 5 defendants failed their diversion program. The overall graduation rate is 38%.

| Area | Total Referral*** | Total Graduated | Total Failed | Graduation Rate |
|----------------------------|-------------------|-----------------|--------------|-----------------|
| Chicago Police District 11 | 39 | 3 | 5 | 38% |
| Chicago | 134 | 44 | 18 | 71% |

b) Top Diverted Adult Felony Categories

| Chicago | Police District 11 | | | | | | | | |
|--------------|-----------------------------------|----------------|-----------------|--------------|------------------------|--|--|--|--|
| Ranking | Top Diverted Category | Total Referral | Total Graduated | Total Failed | Graduation Rate | | | | |
| 1 | Narcotics | 37 | 3 | 5 | 38% | | | | |
| 2 | Theft | 1 | 0 | 0 | | | | | |
| 3 | Unlawful Use of Weapons | 1 | 0 | 0 | | | | | |
| Chicago | | | | | | | | | |
| | | | | | | | | | |
| Ranking | Top Diverted Category | Total Referral | Total Graduated | Total Failed | Graduation Rate | | | | |
| Ranking 1 | Top Diverted Category Narcotics | Total Referral | Total Graduated | Total Failed | Graduation Rate 78% | | | | |
| | | | | | | | | | |
| 1 | Narcotics | 82 | 32 | 9 | 78% | | | | |
| 1 2 | Narcotics Unlawful Use of Weapons | 82 18 | 32 1 | 9 | 78% 100% | | | | |

c) Diversion by Rac

| | | Chicago Polic | ce District 11 | Chicago | | | | |
|----------|----------------|-----------------|----------------|-----------------|----------------|-----------------|--------------|-----------------|
| Race | Total Referral | Total Graduated | Total Failed | Graduation Rate | Total Referral | Total Graduated | Total Failed | Graduation Rate |
| Black | 31 | 1 | 4 | 20% | 83 | 18 | 12 | 60% |
| White | 3 | 0 | 0 | | 11 | 6 | 1 | 86% |
| Latinx | 3 | 2 | 0 | 100% | 22 | 13 | 3 | 81% |
| Asian | 0 | 0 | 0 | | 1 | 2 | 1 | 67% |
| Biracial | 0 | 0 | 1 | 0% | 1 | 1 | 1 | 50% |
| Other | 0 | 0 | 0 | | 0 | 0 | 0 | |
| Unknown | 2 | 0 | 0 | | 16 | 4 | 0 | 100% |

3. Incidents & Arrests

Please note that numbers reported in this section are based on data provided by the Chicago Police Department (CPD) and includes misdemeanor and felony incidents. This data only reflects incidents that took place in Chicago Police District 11.

a) Overa

In July 2023, CPD received 1,031 criminal incident reports from Chicago Police District 11 and 139 incidents resulted in at least one offender being arrested. The overall arrest rate is 13%. In total, 171 offenders were arrested.

| Area | Reported Incidents | Incidents with Arrest | Arrest Rate**** | Arrested Offenders |
|----------------------------|--------------------|-----------------------|-----------------|--------------------|
| Chicago Police District 11 | 1,031 | 139 | 13% | 171 |



b) Top Reported & Top Arrested Incidents

| | | Тор | Reported | Top Arrested | | | | | | |
|---------|-------------------------------|-----------------------|--------------------------|----------------|-----------------------|-------------------------------------|-----------------------|--------------------------|----------------|-----------------------|
| Ranking | Top Reported Category***** | Reported Incidents | Incidents with Arrest | Arrest Rate | Arrested Offenders | Top Arrested Category | Reported Incidents | Incidents with Arrest | Arrest Rate | Arrested Offenders |
| 1 | Domestic Violence | 125 | 15 | 12% | 15 | Unlawful Possession - Handgun | 44 | 37 | 84% | 39 |
| 2 | Theft***** | 120 | 3 | 3% | 4 | Narcotics | 32 | 24 | 75% | 29 |
| 3 | Traffic - Hit and Run | 118 | 3 | 3% | 5 | Domestic Violence | 125 | 15 | 12% | 15 |
| 4 | Criminal Damage | 110 | 4 | 4% | 4 | Battery | 90 | 12 | 13% | 13 |
| 5 | Motor Vehicle Theft | 106 | 2 | 2% | 4 | Assault | 93 | 9 | 10% | 13 |

c) Violent Incidents

| Violent Incident Category | Reported Incidents | Incidents with Arrest | Arrest Rate | Arrested Offenders |
|----------------------------|--------------------|-----------------------|-------------|--------------------|
| Homicide | 3 | 2 | 67% | 2 |
| Shooting | 18 | 3 | 17% | 3 |
| Battery | 90 | 12 | 13% | 13 |
| Domestic Violence | 125 | 15 | 12% | 15 |
| Robbery | 17 | 2 | 12% | 5 |
| Sex Crimes | 10 | 1 | 10% | 1 |
| Assault | 93 | 9 | 10% | 13 |
| Vehicular Hijacking | 12 | 1 | 8% | 2 |
| Armed Robbery | 36 | 1 | 3% | 1 |
| Arson | 6 | 0 | 0% | 0 |
| Reckless Firearm Discharge | 11 | 0 | 0% | 0 |
| Kidnapping | 3 | 0 | 0% | 0 |

* The CCSAO's first contact with a felony case typically occurs through the Felony Review process. If an arresting agency decides to charge the arrestee with a felony, the CCSAO's Felony Review Unit (FRU) must be contacted to **review the evidence** and decide whether charges can be filed. Law enforcement can only directly file felonies under limited circumstances, such as narcotics cases, non-felony traffic offenses, and misdemeanors. In some instances, a case may also be directly indicted by a grand jury instead of going through the FRU process. Once the review process is complete, the FRU will either **approve** or **decline** to file the charges or choose to **continue** the case for the police to further investigate. **Approve**: Sufficient facts and evidence support felony charges. **Decline**: the evidence presented is insufficient to support felony charges are not approved by the CCSAO, police can refile the case as a misdemeanor. If initial charges are declined, the CCSAO can call for the investigation to continue and will then review additional evidence when presented. The **approval rate** is calculated by dividing the number of approved cases by the total number of reviewed cases. For example, the FRU reviewed 55 robbery cases - approved 50 and declined 5. The approval rate would be 50/ (50+5) = 91%. Sometimes the FRU will determine that there is not enough information yet from law enforcement to approve or decline charges, so they will classify the case as a Continued Investigation (CI). CI'ed case numbers are not included here.

** Prosecuted: A case is moved through the system to a conclusion of guilty or not guilty; Guilty: defendant was determined to be guilty of criminal charges; Conviction rate: Number of guilty dispositions (plea of guilty, finding of guilty, or verdict of guilty) divided by the number of cases prosecuted. Cases that reached disposition during this year may have been initiated prior to this timeframe.

*** Diversion can occur at many points throughout the criminal justice process. As the prosecuting body for Cook County, diversion for the CCSAO refers to connecting defendants to services and programs (e.g., assistance with substance abuse, employment, mental health treatment, etc.), rather than sentencing them to time in custody. Assistant State's Attorneys screen cases and refer eligible defendants to diversion programs. There are pre-plea and post-plea court-based diversion programs available in Cook County; five are pre-plea diversion programs overseen by the CCSAO, and three are post-plea programs overseen by the Office of the Chief Judge. Learn more about Cook County diversion programs. Referral is the number of individuals who successfully completed a diversion program. Failed is the number of people who either dropped out of a diversion program or were disqualified from the program (for example getting rearrested). The graduation rate is defined as the number of graduates divided by the number of individuals who either graduated or failed a program.

**** Arrest Rate: Number of criminal incidents that resulted in at least one offender being arrested divided by the total number of reported criminal incidents.

***** Reported Incidents are categorized by the CPD using Illinois Uniform Crime Reporting (IUCR) Codes. Exception: An incident is categorized as Shooting when the incident report mentioned people being shot. Shooting incidents commonly include homicide, reckless discharge of firearm, etc.

***** Theft includes, but is not limited to: Under \$500, Retail Theft, Pocket-Picking, and Purse Snatching.