

Chicago Mobility Collaborative

Quarter 3 Session

September 14, 2023

Riis Park Field House



Agenda

- Welcoming
- Community Voices
- CDOT Updates
- Knowledge-sharing presentation: Measuring Equity with Community-Centered Data
- Community Tables Overview
- Community Tables breakout conversations
- Regroup
- Call to Action
- Meeting Close

Today's goals

- 1. Make new connections and identify opportunities for partnerships.
- 2. Inform the public on key CDOT projects.
- 3. Learn how we can better integrate community- centered data in the decision-making process.
- 4. Learn about projects, initiatives, and events in Belmont Cragin.
- Advance conversations and efforts identified at past Community Tables.
- 6. Discuss opportunities for actions and advocacy efforts.



CMC Goal

The goal of the Chicago Mobility Collaborative is to establish a forum for meaningful participation, where collaboration is encouraged, learning is facilitated, partnerships are fostered, and where Chicagoans have a voice in the decision—making that impacts them.





X Community agreements of engagement

- 1. Listen actively to understand others' views and perspectives.
- 2. One person speaks at the time.
- 3. Seek clarity, avoid making assumptions.
- 4. Be accountable for your words and their impact.
- 5. Your experience is valuable and unique, and it is worth sharing.
- 6. Provide constructive criticism of ideas and projects, not of individuals.



Community Voices

Chris Koutoufari, Belmont Cragin resident

Ald. Cruz, Ald. Cardona, Ald. Villegas



CDOT Updates

Project highlights

CDOR Project Updates

- Implementation of Chicago Cycling Strategy
 - Protected bike lane projects: Central Park, Milwaukee, Downtown, Augusta, Kedzie, Belmont Ave, Grand Ave
- Pedestrian Infrastructure
 - School Zone/Traffic Safety Investments
- Transit Improvements:
 - Bus stop improvements, Invest in Cook Grant for BRT



Knowledge-sharing presentation

Measuring Equity with Community-Centered Data



Measuring Equity with Community data

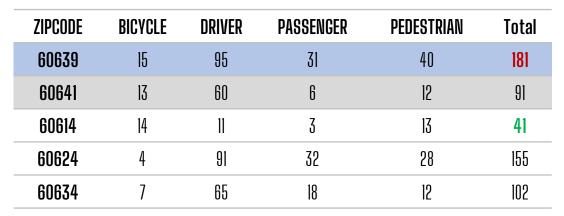
September 14, 2023

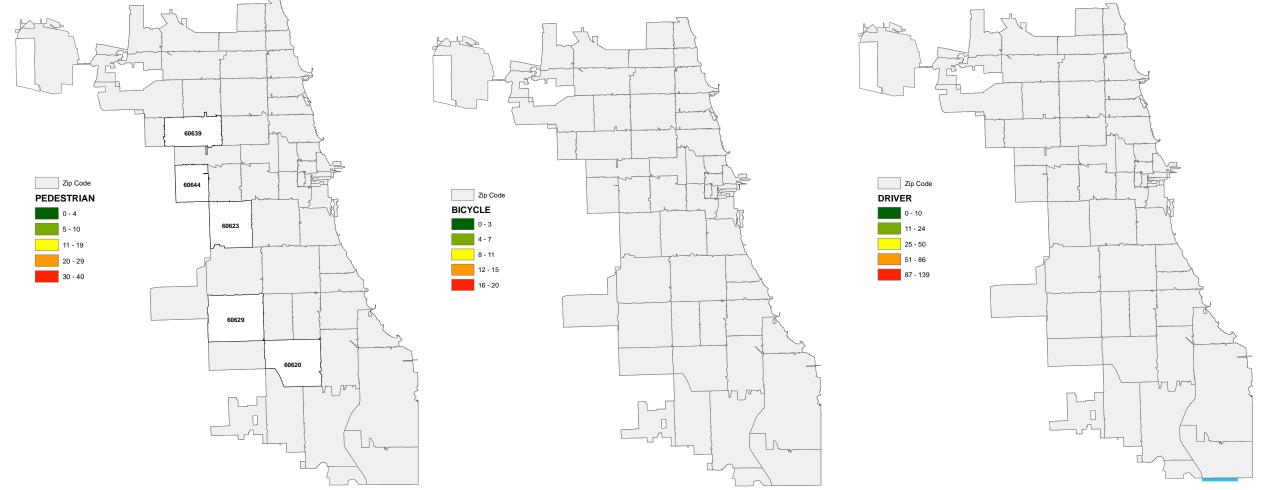
Margarita Reina, MPH

Senior Epidemiologist



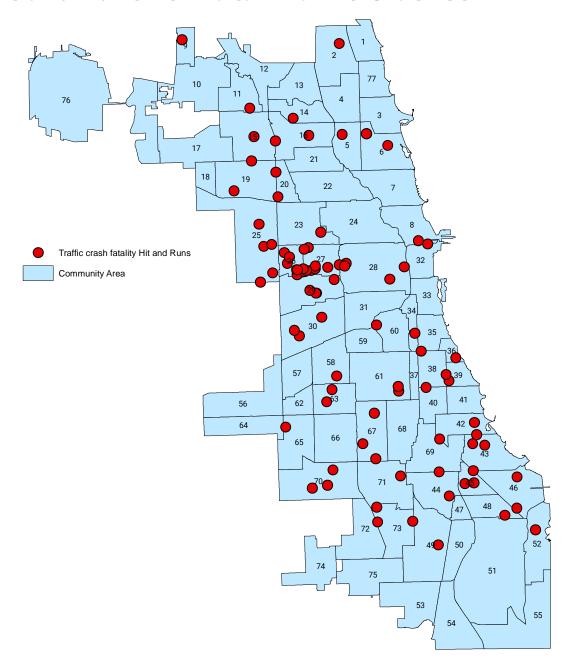
Serious injuries and fatalities from traffic crashes among Chicago residents by zip code, 2020-2022



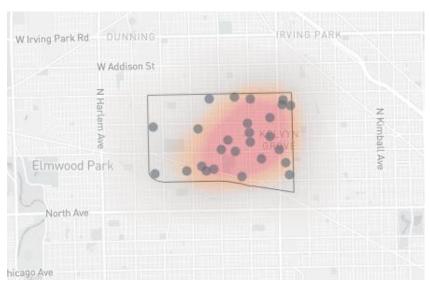


Hit and Runs for Fatal Traffic Crashes





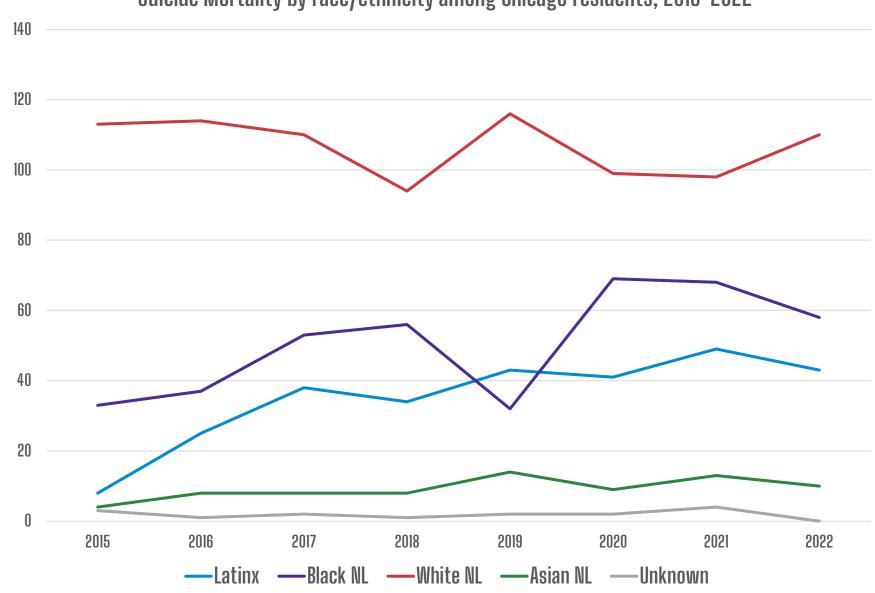
Fatal and non-fatal shootings in Belmont Cragin, 2022



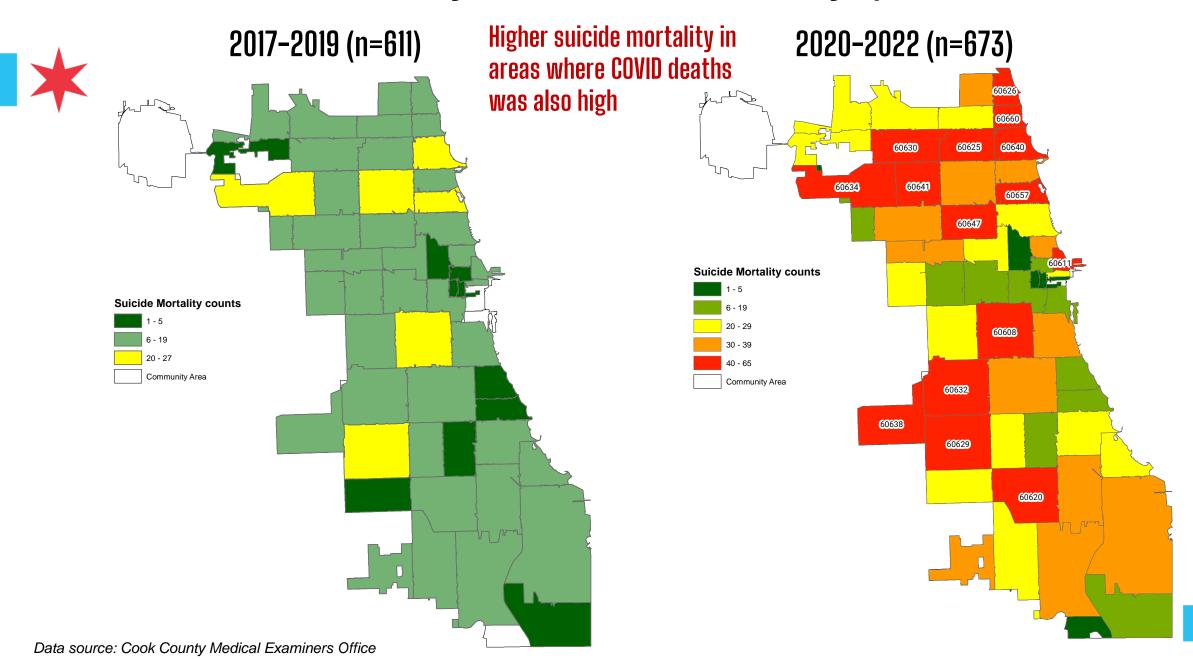
> Significant rise in suicide mortality among Blacks NL and Latinx populations

Suicide Mortality by race/ethnicity among Chicago residents, 2015-2022





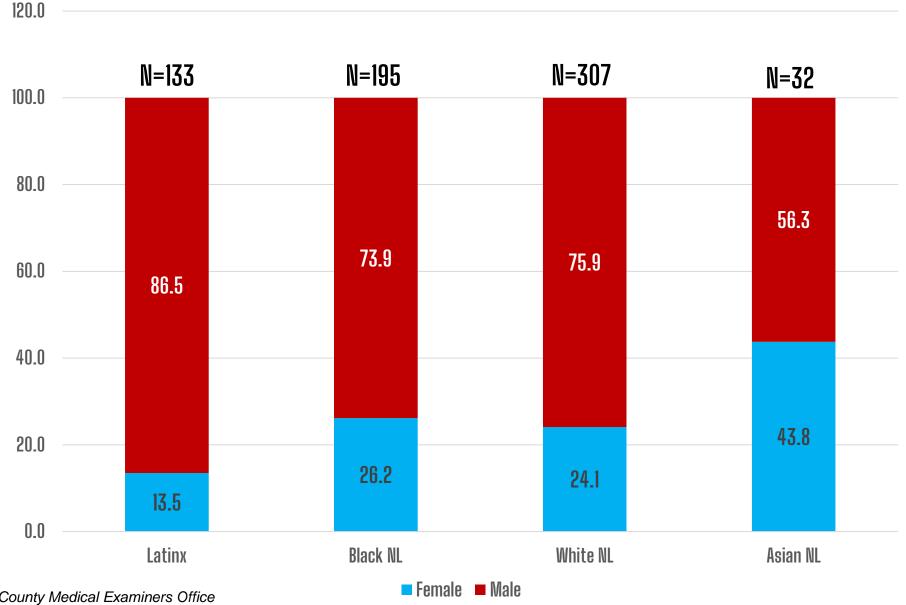
Suicide Mortality among Chicago residents by zip code



Suicide mortality is affecting males at much higher rate compared to females in all race/ethnicity groups

Suicide Mortality by Race/Ethnicity and Gender among Chicago residents, 2020-2022





- Blacks represent almost half of all suicides among Chicago residents less than 25 years of age
 - > Whites represent 63 percent of all suicides among Chicago residents 65 years and over



Percent of suicide mortality for selected age groups by race/ethnicity, 2020-2022

Age groups	Latinx	Black NL	White NL	Asian NL	Unknown	Total
Under 25 years	24.0	47.1	23.1	5.0	0.8	121
Seniors (65+)	12.4	19.1	62.9	4.8	1.0	101

Changes in suicide mortality among males by race/ethnicity

•		_		-
Race/Ethnicity	2017-2019		2020-2022	Percent Change
Latinx	86	1	115	33.7 %
Black NL	111	1	144	29.7%
White NL	242	1	233	-3.7%
Asian NL	23	1	18	-21.7%
Unknown	3		3	0.0%
Total	465	1	513	10.3%

Black males and Latinos have seen significant increases in suicide mortality since 2020 compared to before the COVID pandemic





Questions??

Contact:
Margarita.Reina@cityofchicago.org
312-747-9817





Community Tables

Group Conversations



Community Tables Vision Statement

Community Tables will foster dialog, inclusion, and empowerment; they will be a platform to build trust with fellow Chicagoans and an opportunity for CDOT to strengthen relationships with communities; the tables will be centered on lived experiences and will be intentional in the ways they will create space for diverse voices, stories, and bodies.

Community Table participants will seek to become connectors, conveners, and collaborators.



* How to submit your ideas

- Fill out an online form with 10 questions including:
 - What is the goal of the conversation?
 - Three expected outcomes/actions
 - Define the issue/opportunity
 - Who is most impacted?





Scan this code to submit your ideas



Submit your ideas to facilitate Community Table conversations and co-develop approaches to make our streets more equitable, sustainable, and safe.

Help us set the Chicago Mobility Collaborative agenda!

For more information visit: bit.ly/chicagomobilitycollaborative



X June 2023 Community Tables

- Table 1. Better Streets for Transit: implementing better streets for buses projects Audrey Wennink, MPC / Jennifer Henry, CTA / Jason Meter, CTA / Kurt Facknitz, CDOT
- Table 2. Beyond the Bike Lane: the transformative power of bike rides, how to organize them and how to build momentum for culture change— Emmanuel Garcia & Jeremy Cuebas, Northwest Center / Angel Montalvo, SAFE Ambassadors
- Table 3. Accessible and Safe Mobility for All: initiatives at the intersection of Public Health and Transportation / Mobilidad Segura y Accesible para todos: iniciativas de Transporte y Salud Publica – Margarita Reina, CDPH / Romina Castillo, CDOT
- Table 4. Walkshop: A safer Belmont Cragin for all David Velez, Esther Martinez and James Rudyk
- Virtual Table. Will join Table #1: Better Streets for Transit



Regroup



Call To Action

A week without driving
World Day of Remembrance



Join us next CMC meeting!

Thursday, December 7

6:00 – 7:30 pm

Albany Park/Location TBD



Thank you!!!

If you have any questions, contact:

Romina Castillo <u>romina.castilloguerrero@cityofchicago.org</u>

For more info visit: bit.ly/chicagomobilitycollaborative

- Submit your ideas for Community Tables
 - Review notes from the meeting
 - Watch the meeting's recording
- Access information from past meetings

