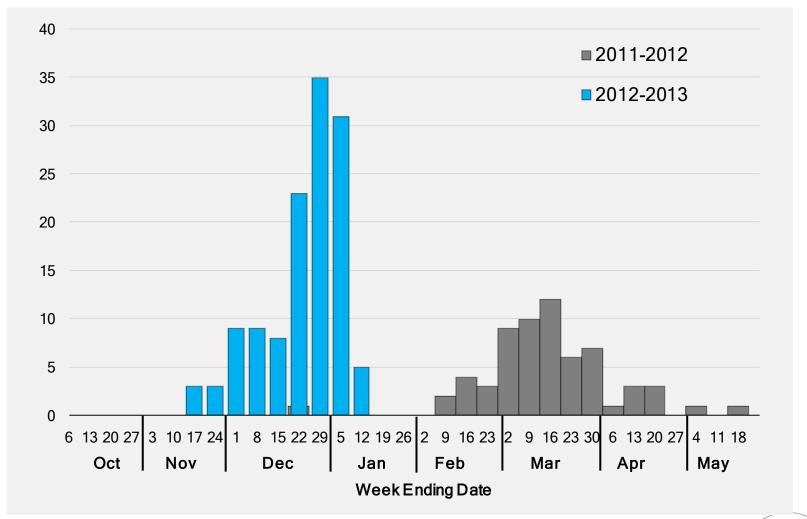
Influenza Update January 16, 2013





Number of Reported Influenza-Associated ICU Hospitalizations for Current Season and Previous Season, Chicago





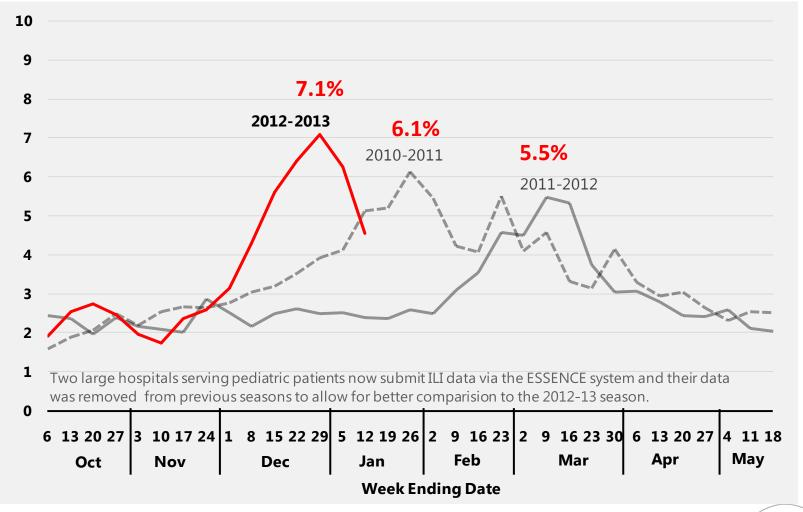
Attributes of Reported Influenza-Associated ICU Hospitalizations Weeks 40-02

Attribute	2012-2013	2009-2010
Age Group	N=126	N=105
0-18 years	11%	31%
19-49	14%	41%
50+	75%	28%
Median Age	64 (0-96)	37 (0-89)
Sex		
Female	62%	46%
Male	38%	54%
Race/Ethnicity		
NH-Black	40%	43%
NH-White	29%	14%
Hispanic	23%	35%
Asian	0%	2%
Other/UK	7%	6%

Condition	2012-2013	2009-2010
Cardiac Disease	37%	21%
Lung Disease	42%	52%
Diabetes	22%	16%
Intubated	25%	11%
Pregnant	2%	3%
Deaths	7	15

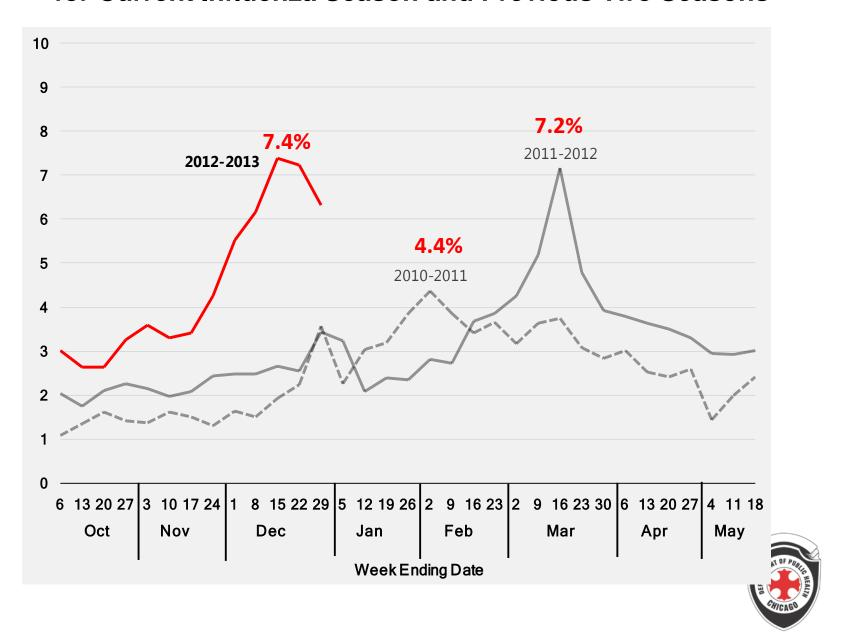


Percent of ED Visits Attributed to ILI, Chicago, by Week for Current Influenza Season and Previous Two Seasons





Percent of Outpatient Visits Attributed to ILI (ILINet), Chicago, by Week for Current Influenza Season and Previous Two Seasons



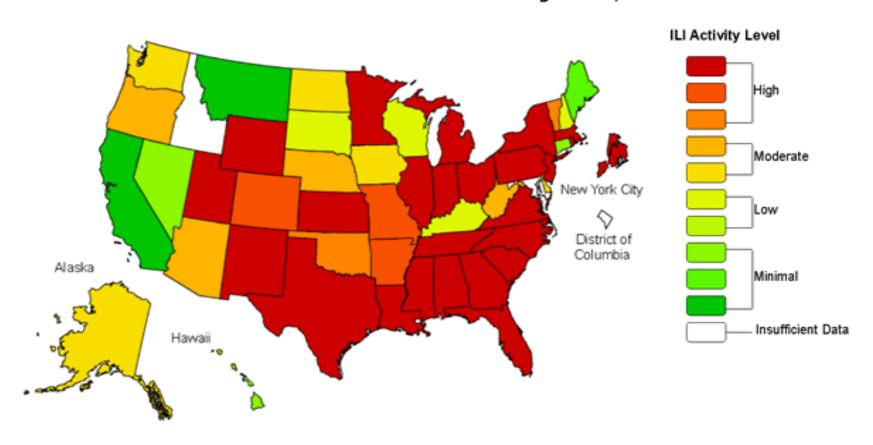
Influenza Testing Results Reported by Chicago Laboratories Performing Influenza Testing by RT-PCR

	Influenza Season	
Laboratory Results	2011-2012	2012-2013
# Specimens Tested*	2,014	5,444
# Specimens Positive	11	992
Positive for Influenza A	8	965
Subtype H3N2	5	793
Subtype 2009 H1N1	0	53
Not Subtyped	3	119
Positive for Influenza B	3	27

^{*}Seven Chicago laboratories performing influenza subtyping that have consistently reported results for both seasons.

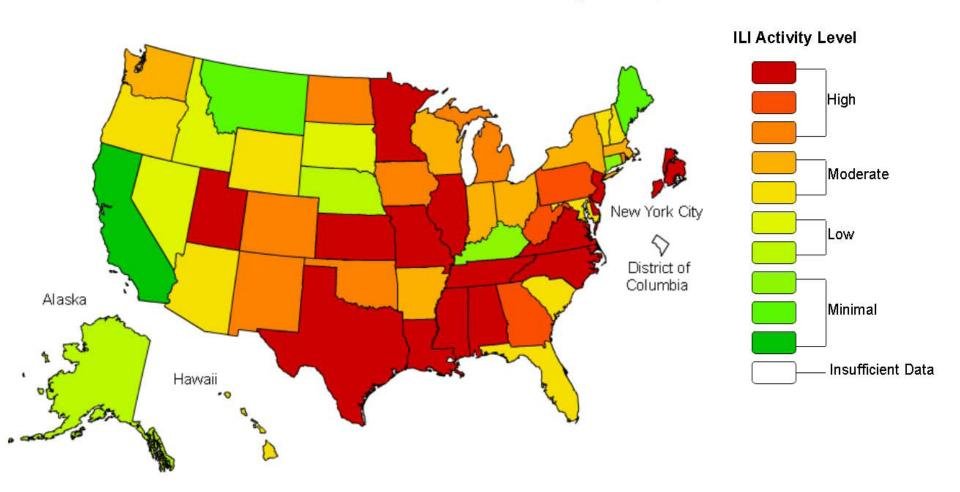


Influenza-Like Illness (ILI) Activity Level Indicator Determined by Data Reported to ILINet 2012-13 Influenza Season Week 52 ending Dec 29, 2012





Influenza-Like Illness (ILI) Activity Level Indicator Determined by Data Reported to ILINet 2012-13 Influenza Season Week 1 ending Jan 05, 2013






Public Health Emergency?













Assuring Access to Vaccine

- Supported legislation to allow pharmacists to administer influenza vaccine to children (10 years and older)
- Vaccine distribution
 - Vaccines for Children Providers: > 235,000
 - Federally Qualified Health Centers: > 27,010
- Walk-in vaccination clinics (Sept-Dec 2012)
 - Vaccinated > 11,400
- Fasttrack Immunization clinics/CareVan
 - Vaccinated >20-60/site/day



Public Awareness Campaigns

"Vote Healthy" Campaign



- Vaccinate Chicago Week (December 2 8, 2012)
 - Traditional media (Sun Times, Tribune, radio) and social media (FaceBook, Twitter)
 - Partnered with Illinois AAP, Blue Cross Blue Shield of IL, and Chicago Area Immunization campaign to communicate to providers and organize community outreach initiatives
 - CDPH, Walgreens and U of C administered > 17,000 flu vaccines







AT THE COUNTR OF HAPPY & HEALTHY"

CHICAGO





