JUVENILE INTERVENTION AND SUPPORT CENTER (JISC) PERFORMANCE MANAGEMENT

26 October 2022

Agenda

Agenda

- 1. Review prior action items
- 2. Review high-level summary for the month
 - Demographic trends (CPD)
- 3. Assess progress against goals
 - Promote positive youth outcomes
 - Reduce likelihood of recidivism
 - Deflect and divert as many youth as possible
 - Minimize justice system involvement

4. Deep dive

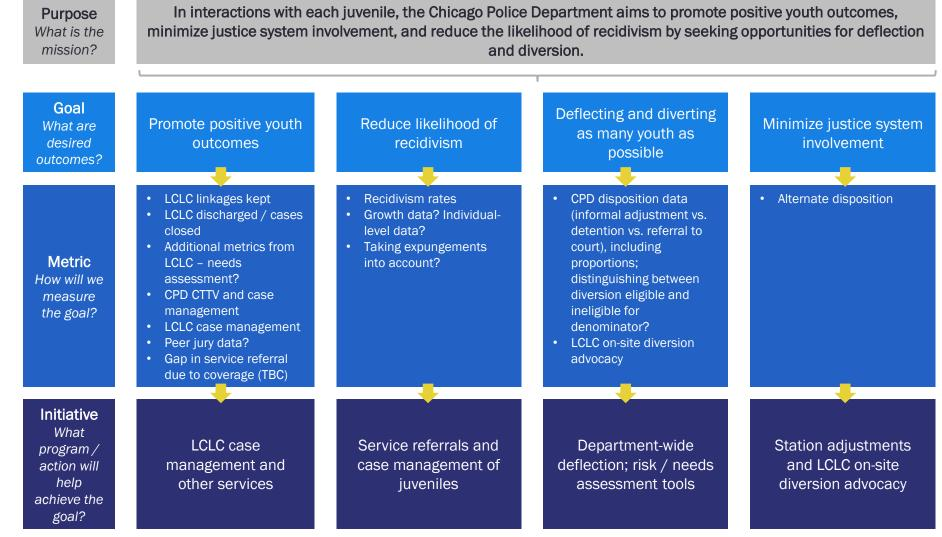
 Review disposition types, categories, and Detective's referral process and LCLC's support

Guiding Questions

- 1. What trends can be seen in the data?
- What factors either positive of negative – might be contributing to these trends?
- What actions either reinforcing or corrective – should be taken to address these trends? Who will be responsible?

JISC Goals, Metrics, and Initiatives

Goals, metrics, and initiatives should regularly be reevaluated



Note: Basic, high-level data should also be considered on a monthly basis (e.g. demographics, arrest type, location of arrests, time of arrest, transit time, etc.). All metrics should be as a proportion of total juveniles processed at JISC.

CPD's Special Order S06-04-06 outlines eligibility criteria for youth arrestees' JISC eligibility, shown in Figure 6.¹⁸ Youth arrested for serious offenses such as homicide, possession of a firearm, or sex offenses are not eligible for processing at JISC.

Charge Location Age Did not involve: Arrested in district: A death or great 001 bodily harm 002 Shots fired at or by police 003 Possession or use of 007 a firearm Arrestee 008 must be Any sex offense 009 under 18 Charges requiring 010 adult processing 011 Child protection warrants 012 Traffic citation, 015 warrants, or DUI

FIGURE 6: Arrests meeting age, charge, and location requirements must be processed at JISC

Source: OIG visualization of information from CPD Special Order S06-04-06.

Key data takeaways – September 2

Dispositional:

- In September 2022, **46** youth were informally station adjusted
 - 8 youth were referred to LCLC by CPD
 - 4 youth were referred to other social service agency
 - 25 youth were released to an adult
 - 5 youth were referred to the CTTV Workshop
- 49 youth were referred to court
 - 14 youth were detained pre-trial
 - 32 youth were referred to court
 - 3 youth were referred to home confinement

Charge	Informal Station Adjustments	Referred to Court	Total Number
ROBBERY (INDEX)	0	2	2
AGGRAVATED ASSAULT	0	0	0
AGGRAVATED BATTERY (INDEX)	0	3	3
BURGLARY (INDEX)	0	1	1
LARCENY-THEFT	5	5	10
MOTOR VEHICLE THEFT (INDEX)	19	18	37
SIMPLE ASSAULT	4	0	4
SIMPLE BATTERY	4	5	9
VANDALISM	2	1	3
WEAPONS	1	0	1
DRUG ABUSE VIOLATIONS	0	3	3
DISORDERLY CONDUCT	2	1	3
MISCELLANEOUS NON-INDEX VIOLATIONS	8	5	13
MISCELLANEOUS MUNICIPAL CODE VIOLATIONS	1	0	1
WARRANT	0	5	5
OTHER	-	-	2
TOTAL	46	49	97

DATA FULFILLMENT & ANALYSIS DISPOSITIONS

Year:	Month:	District:	Row Filter:	View Filter:
2022	SEPTEMBER	All	CHARGE TYPE	CATEGORIES

This page provides a monthly disposition breakdown and previous year comparison of juveniles processed by JISC personnel. The "OTHER" disposition category includes formal adjustments, individuals released without charging, and unspecified dispositions. Beginning December 11, 2021, juveniles arrested with any charge of homicide, criminal sexual assault, or a weapons violation are excluded from the JISC arrest totals.

Totals can be filtered by arrest year, month, and district. Row selections can be made based on FBI UCR arrest charge type or community area or district of arrest. Column selections can be made based on disposition categories or row totals. Data run some time apart may result in slightly different totals due to expungements.

				S	TATION AD	JUSTMEN	Г							REFERRED	TO COURT				от	HER
	CTTV WOR			ORKSHOP NLY	REFERI AGE		RELEA: ADI			DED CASE	HO CONFIN		SUARA	CENTER	DETA	INED		RED TO URT	от	HER
	2021	2022	2021	2022	2021	2022	2021	2022	2021	2022	2021	2022	2021	2022	2021	2022	2021	2022	2021	2022
ROBBERY	0	0	0	0	0	0	0	0	0	0	0	0	0	0	0	1	0	1	0	0
AGGRAVATED ASSAU	0	0	0	0	0	0	0	0	0	0	0	0	0	0	1	0	0	0	0	0
AGGRAVATED BATTE	0	0	0	0	0	0	0	0	0	0	1	1	0	0	0	2	0	0	0	0
BURGLARY	0	0	0	0	0	0	0	0	0	0	0	0	0	0	0	1	0	0	0	0
LARCENY - THEFT	0	0	0	0	0	0	0	5	1	0	0	0	0	0	0	1	0	4	0	0
MOTOR VEHICLE THEFT	2	4	0	9	0	0	0	4	1	2	1	0	0	0	1	2	3	16	0	1
SIMPLE ASSAULT	0	0	0	0	0	0	0	4	0	0	0	0	0	0	0	0	0	0	0	0
SIMPLE BATTERY	0	0	0	0	0	1	0	2	3	1	0	1	0	0	0	1	3	3	0	0
VANDALISM	0	0	0	0	0	0	0	2	2	0	0	0	0	0	0	0	1	1	0	0
WEAPONS	0	0	0	0	0	0	1	0	0	1	0	0	0	0	2	0	0	0	0	0
DRUG ABUSE VIOLATI	0	0	0	0	0	0	0	0	0	0	0	0	0	0	2	0	1	3	0	0
DISORDERLY CONDUCT	0	0	0	0	0	0	0	1	0	1	0	1	0	0	0	0	0	0	0	0
MISCELLANEOUS NO	0	0	0	0	0	0	0	6	4	2	0	0	0	0	0	1	0	4	0	1
MISCELLANEOUS MU	0	0	0	0	0	0	0	1	0	0	0	0	0	0	0	0	0	0	0	0
WARRANT ARRESTS	0	0	0	0	0	0	0	0	0	0	0	0	0	0	4	5	0	0	0	0
TOTAL	2	4	0	9	0	1	1	25	11	7	2	3	0	0	10	14	8	32	0	2

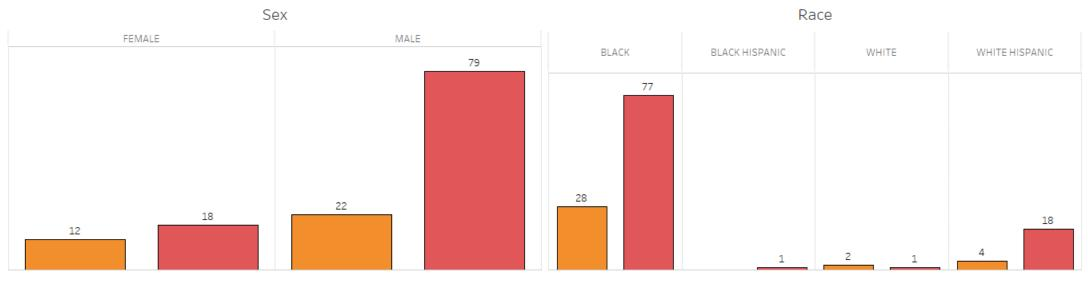
Dispositions

DATA FULFILLMENT & ANALYSIS | DEMOGRAPHICS

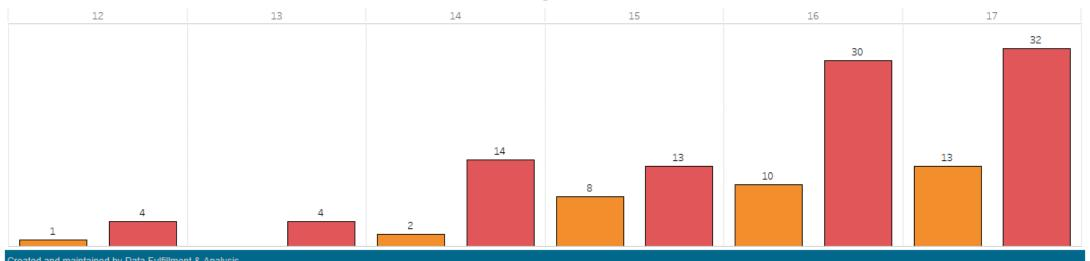
Year:	Month:	District:	Year Legend:
2022	SEPTEMBER	All	2021 2022

This page provides a monthly demographic breakdown and previous year comparison of juveniles processed by JISC personnel.

Totals can be filtered by arrest year, month, and district. Data run some time apart may result in slightly different totals due to expungements.

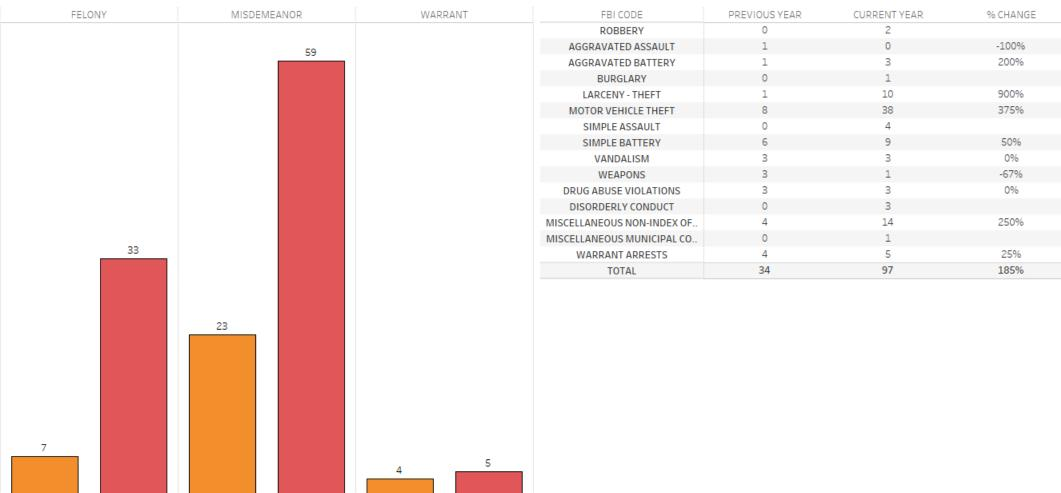


Age



DATA FULFILLMENT & ANALYSIS ARREST TYPES						
Year:	Month:	District:	Year Legend:			
2022	SEPTEMBER	All	2021	2022		

This page provides a monthly arrest type breakdown and previous year comparison of juveniles processed by JISC personnel. Totals are given for arrest charge and FBI UCR arrest types. Beginning December 11, 2021, juveniles arrested with a charge of homicide, criminal sexual assault, a weapons violation, or any disqualifying firearm-related charge are excluded from the JISC arrest totals. Totals can be filtered by arrest year, month, and district. Data run some time apart may result in slightly different totals due to expungements.



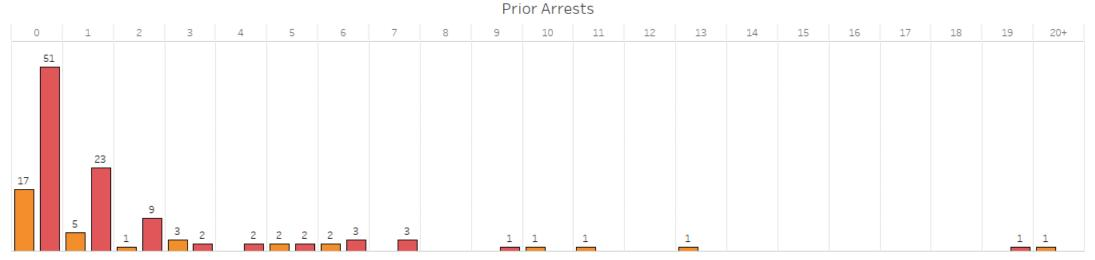
Arrest Charge Type

FBI Type Charge Description

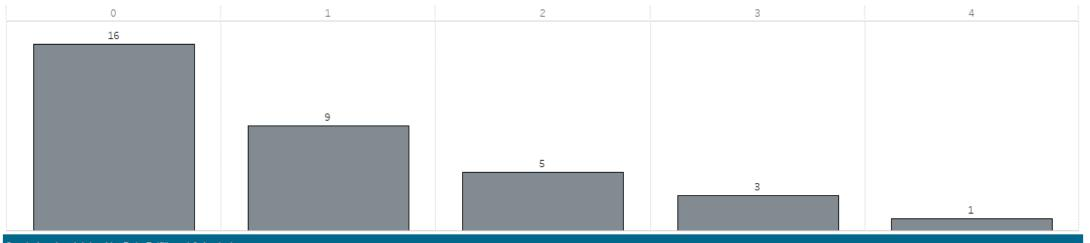
DATA FULFILLMENT & ANALYSIS RECIDIVISM					
Year:	Month:	District:	Year Legend:		
2022	SEPTEMBER	All	2021	2022	

This page provides a monthly breakdown and previous year comparison of the arrest history as well as next year recidivism rates of juveniles processed by JISC personnel. Arrest history is not available for expunged records. Subsequent arrest counts are based on the number of times an individual arrested during the selected month of the previous year was arrested at any point during the twelve months from the month of the initial arrest. Subsequent arrests may have occured in the year of inital arrest or the selected year.

Totals can be filtered by arrest year, month, and district. Data run some time apart may result in slightly different totals due to expungements.



Subsequent Arrests



DATA FULFILLMENT & ANALYSIS ALTERNATE DISPOSITIONS						
Year:	Month:	District:				
2022	SEPTEMBER	All				

This page provides a breakdown of alternate dispositions for juveniles processed by JISC personnel. A "HIGHER ALTERNATE DISPOSITION" of "YES" indicates an alternate disposition higher than the calculated disposition was used. A "HIGHER ALTERNATE DISPOSITION" of "NO" or "NULL" indicates negative.

The alternate disposition indicator was added to the data warehouse in November 2020; data is unavailable for earlier arrests. The "SUMMARY" field is not a required application field and may not always be populated for higher alternate disposition types.

Totals can be filtered by arrest year, month, and district. Data run some time apart may result in slightly different totals due to expungements.



DATA FULFILLMENT & ANALYSIS MOVEMENT TIMES						
Year:	Month:	District:	Year Legend:			
2022	SEPTEMBER	All	2021	2022		

This page provides a monthly movement time breakdown of juveniles by JISC personnel. Prior to December 11, 2021, movement time is based on the difference between arrest time and arrival time at JISC, given in minutes. A small number of arrests have one or more incorrect time entered. Some movement time outliers (times greater than 300 minutes) are the result of these data inaccuracies. Beginning in April, 2022, movement time is based on the difference between arrest time and the date and time entered in the Arrest Juvenile Work Queue by a processing Juvenile Detective indicating when a juvenile arrived at Area 1. Only entries containing completed arrival times will appear. Movement time is not provided between December 11, 2022, and April 1, 2022.

Totals can be filtered by arrest year, month, and district. Data run some time apart may result in slightly different totals due to expungements.

<30 30-59 60-89 90-119 120-149 150-179 180-209 210-239 240-269 270-299 300+ 10 6 6 5 5 Δ 3 3 3 3 2 2 2 2 2 1 1

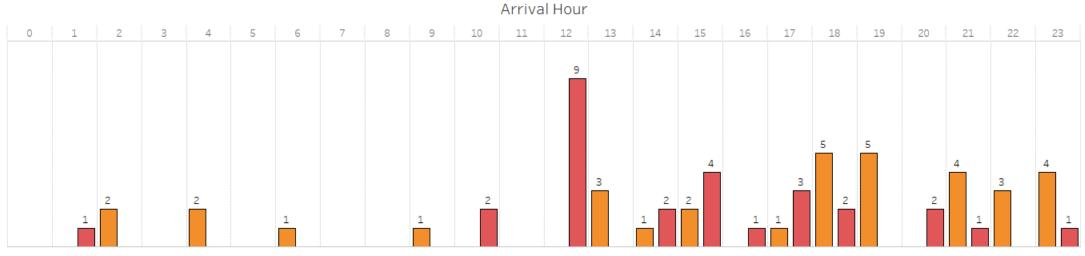
Movement Time (min)

DATA FULFILLMENT & ANALYSIS ARRIVAL DATES & TIMES					
Year:	Month:	District:	Year Legend:		
2022	SEPTEMBER	All	2021	2022	

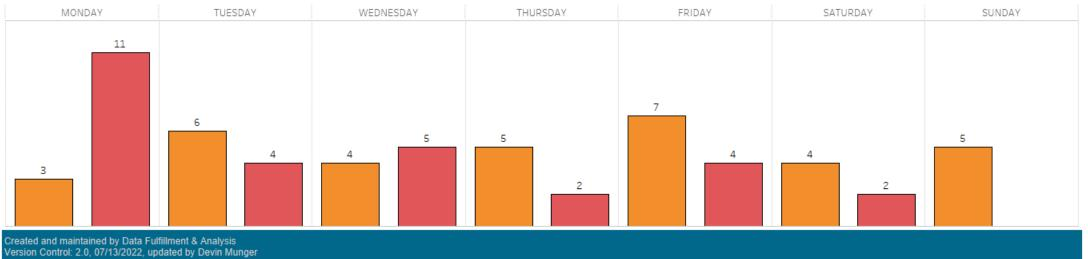
This page provides a monthly arrival time breakdown and previous year comparison of juveniles processed by JISC personnel. Prior to December 11, 2021, arrival time is based on the day of week and hour of day an arrestee first arrived at the JISC. Beginning in April, 2022, arrival time is based on the date and time entered in the Arrest Juvenile Work Queue by a processing Juvenile Detective indicating when a juvenile arrived at Area 1. Only entries containing completed arrival times will appear.

Arrival hour and day are not provided between December 11, 2021, and April 1, 2022.

Totals can be filtered by arrest year, month, and district. Data run some time apart may result in slightly different totals due to expungements.

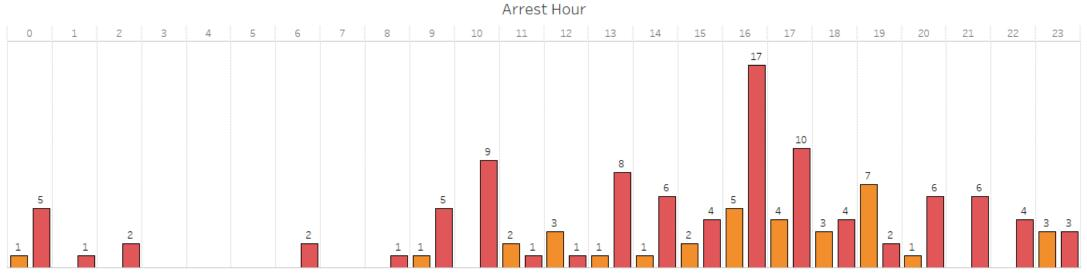


Arrival Day

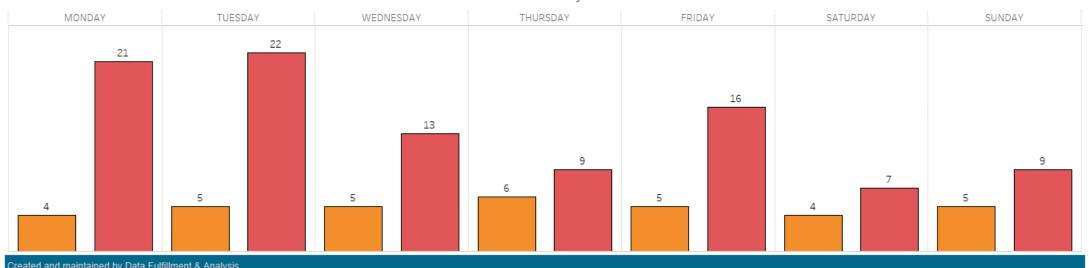


DATA FULFILLMENT & ANALYSIS ARREST DATES & TIMES						
Year:	Month:	District:	Year Legend:			
2022	SEPTEMBER	All	2021	2022		

This page provides a monthly arrest time breakdown and previous year comparison of juveniles processed by JISC personnel. Day of week and hour of day of arrest is provided. Totals can be filtered by arrest year, month, and district. Data run some time apart may result in slightly different totals due to expungements.



Arrest Day



Youth Diverted

TOTAL # OF YOUTH DIVERTED BY MONTH

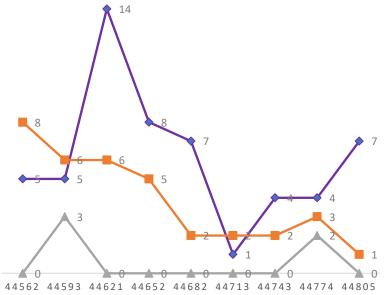
---2021 **---**2022

ON-SITE VS. OFF-SITE HOURS

- -----Youth referred for diversion during on-site hours
- -----Youth referred for diversion during off hours







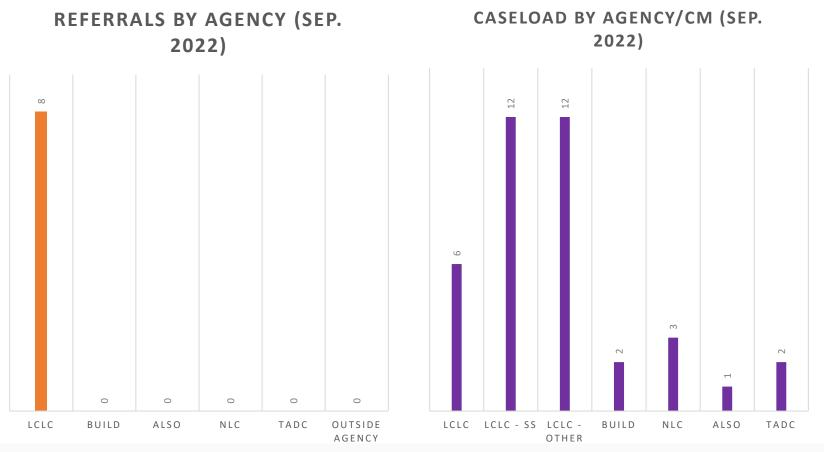
Guiding Questions

1. Aside from the summer, it looks as though 2022 is following a similar trend to 2021. Are there any reasons we think this might look different through the end of the year?

Youth Receiving Limited Legal Representation at JISC



Diversion by Agency/Area



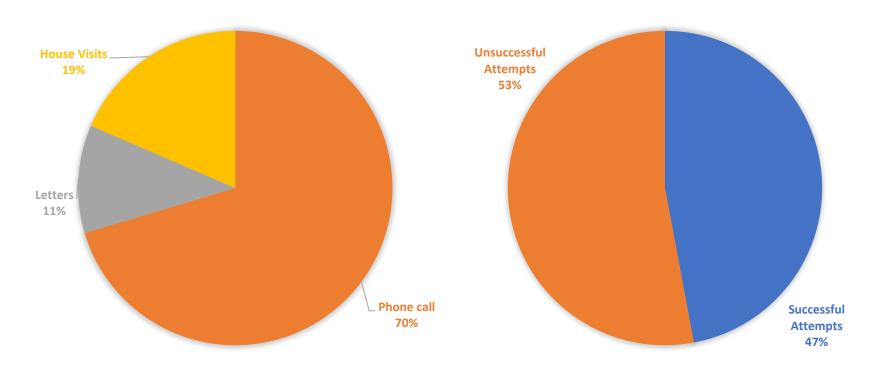
Guiding Questions

1. Do we think there will be concentration of arrests on the South Side as there were in 2021 or will it go back to a split between the South and West side?

Youth Engagement

PRE-ENGAGEMENT ATTEMPTS (SEP. 2022)

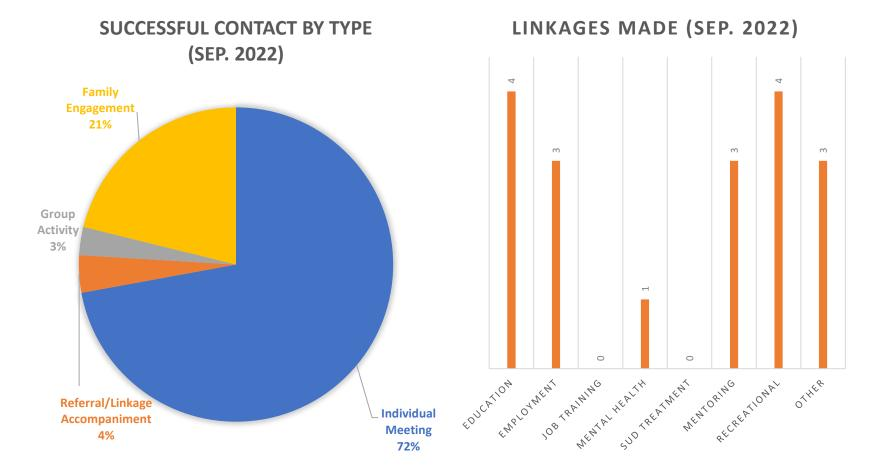
CASE MANAGEMENT CONTACTS (SEP. 2022)



Guiding Questions

1. Are there steps we can take to continue engaging clients and keep them engaged? Further activities and resources we can engage our youth in so they are receptive to services?

Youth Engagement and Support Services



Community Narratives

- NLC: One client has maintained good grades and he has consistently been working part-time at Ross. Another client has been attending all of his classes and he has been working part-time at Subway.
- BUILD: One success story for this month is that we were able to successfully discharge one of our participants. He has made a lot of progress and has been engaging consistently with his mentor. His commitment to completing the program and working towards his goals is to be celebrated.
- LCLC: I have had success with connecting with my most recent clients. They
 have been very responsive to services and have been openly honest about
 their lives which makes it easier on both client and case manager. My
 recent clients are thrilled to be in our case management program to better
 their selves and their future.

Metrics Chart

	Metric (listed in DFSS contract)	Goal (listed in DFSS contract)	Current
Guiding	Percent of youth referred by any source (including walk-ins) that LCLC contacts.	100%	100% of young people have been reached out to. In September, 27 pre-engagement attempts were made to reach out to referrals. Once contact was established by the community based case manager, 221 case management contacts were made. Of the 221 – 104 were successful, 117 were unsuccessful.
	Percent of youth referred by any source (including walk- ins) that meet with a case manager to complete a needs assessment within 30 days and are given an individualized service plan.	75%	76% of youth that have met with a case manager have completed a needs assessment within 30 days and given an individualized service plan.
	Percent of youth who begin service plan implementation complete individualized service plan.	75%	 62% of youth who begin service plan implementation successfully completed their ISP. 17% who begin service plan implementation are in the midst of their ISP. 14% who begin service plan implementation unsuccessfully completed their ISP. 7% who begin service plan implementation were closed for other reasons.
	Percent of youth who have completed a needs assessment begin individualized service plan implementation.	85%	 63% of linkages for wrap around support services have been kept so far through September 2022. In September, 39% were successfully linked, 28% are pending/waiting for an appointment, and 33% refused/ignored appointment.